Role of Diet and Lifestyle on Individual Health: A Global Public Health Concern

Saptarshi Chatterjee¹, Mousumi Das², Payal Varsani³, Shreya Savaliya³

¹Department of Microbiology, School of Life Science & Biotechnology, Adamas University, Kolkata, West Bengal; ²Assistant Professor, ³Student, M.Sc., Department of Microbiology, Shree M & N Virani Science College (Autonomous), Rajkot, Gujarat, India

ABSTRACT

Diet and Lifestyle disorders have been a major public health threat in the present world. In contrast to the advancement in scientific and technological sphere, the diet and lifestyle of individual has witnessed a drastic anomaly, compromising the requisites of good health. The fast paced society has often provoked unhealthy lifestyle (i.e. smoking, drinking etc) and more often skipping the habits for remaining fit (i.e. physical activity). Simultaneously, there is an increase in uptake of junk food that has led to the global problem of obesity. Sufficiency of sleep and sound mental health can curb the menace to a certain level. The choice of food habits vary between age groups and improper consumption has added to the problem. It is also strongly related to the socio economic status of individual. However, there are several indicators like BMI, skin fold, waist circumference etc. that can aid the process of monitoring individual health in terms of being obese. Several diseases including cardiovascular, metabolic or reproductive are directly or indirectly related to obesity that is influenced by lifestyle and diet. Thus, the present life style and diet is under threat for well being of individual and public health as well.

Keywords: Life style, diet, obesity, diseases, food habit, Obesity Indicators, Physical activity

Introduction

Obesity, a complex health issue has reached epidemic levels and has become major public health concerns. It results from a combination of causes and factors, including individual, behavior and genetics. BMI, waist circumference etc. are promising indicator to obesity. Diet and Lifestyle habits have predominant influence on the obesity. Moreover, food habits, consumption of junk foods and socio-economic status have also influence obesity, to a great extent. This review attempts to elucidate the role of diet and lifestyle on individual health along with public health concerns.

Corresponding Author:

Diet and Life-style: Diet is an individual concept that significantly influences health outcomes despite wide range of variation because of diversity of cultural groups and population. An unhealthy lifestyle is a serious and unnoticed problem¹. The impacts on unhealthy outcomes like overweight, obesity or some other metabolic disorder are still controversial in children and adolescents². College years are the most crucial in development of healthy and unhealthy habits3. This problem is inadvertently present is selected populations especially those staying away from home ³ or even during holiday season⁴. Watching television⁵, usage of mobile and lack of exercise are major lifestyle irregularities that possess effect on diet and subsequently the health of individual. Jobs requiring rotating shifts also influence the health of an individual⁶.

Life style habits: Lifestyle of individual plays an important role in the health especially in terms of health issues related to obesity. Fig 1 demonstrates a list of factors of life-style in human that influences obesity and related disorders.

Downloaded From IP - 119.160.192.84 on dated



Fig. 1: A few life style habits influencing obesity

Physical Activity: Physical activity is strongly related to obesity⁷. Physical inactivity is inversely correlated with the risk of obesity for children and the adolescents⁸. With the advent of time, the daily energy expenditure has declined upto 100 kcal approx because of reduced physical activity⁹. Physical activity also varies with occupation ¹⁰. According to Hill *et al*. ¹¹ a threshold for physical activity exists above which people are in their

'regulated zone' being able to strike a balance between energy intake and energy expenditure. While, below the threshold, lies the 'unregulated zone' having imbalance leading to obesity ⁹ Effect of physical activity on children¹² youth¹³ and young adults ¹⁴ have been widely studied where the balance between energy intake and energy expenditure plays a crucial role¹⁵

Preference of Beverages: Preference of beverage primarily depends on the geographic location and its climatic condition. Table 1 shows a list of preferred beverages and its calorific value. Consumption of sugar sweetened beverages particularly carbohydrates soft drinks may be a key contributor of overweight and obesity 16. A dietary guideline on selection of beverage for moderate intake of sugar represents the role of beverage in sugar intake and subsequent obesity¹⁷. Alcohol, which is another world-wide choice of beverage, has a controversial impact of obesity. Though its relation with the enhancement of coronary heart disease is well established¹⁸, yet several epidemiologic studies relating alcohol consumption to obesity do not agree and suggests that alcohol consumption did not increase the risk of obesity¹⁹.

Table 1: List of beverages and their approximate calorific value

	Beverages		
aded Froi	Alcoholic (1.5Oz)	Non alcoholic (250 mL)	
	Vodka (96 cal)	Hot	Cold
	Beer (100 cal)	Hot Chocolate (237 cal)	Coca cola (139 cal)
DO	Champagne (85 cal)	Coffee (2 cal)	Lassi (260 cal)
	Rum (96 cal)	Milk whole (149 cal)	Milkshake (23 cal)
	Whiskey (105 cal)	Tea (2 cal)	Apple juice (117 cal)
	Wine(100 cal)	Milk No fat(86 cal)	Cappuccino (74 cal)

Sleep: Sleep is an important modulator of neuroendocrine function and glucose metabolism ²⁰. The role of sleep duration in the regulation of glucose metabolism, appetite ²¹ and cardio-metabolic risk ²² is well understood. Despite of relationship, the sleep duration and obesity are associated with numerous factors and may vary with age to a great extent ²³ showed the relationship between short sleep duration and weight gain, while the association of long sleep duration and risk of obesity also persists²⁴.

Food habits:

Veg vs Non-veg: Vegetarian diets may play a beneficial role in promoting health and preventing obesity. A study has indicated that BMI increases when a wider spectrum of animal products are eaten. Some experimental data

suggests that vegetarian diets may carry metabolic advantages for prevention of type 2 diabetes²⁵. The lower prevalence of diabetes in vegetarian than semi or non-vegetarians²⁵ was found while; processed meat consumption was a risk factor for diabetes²⁶. Vegetarian diet is however associated with an elevated prevalence of mental disorders²⁷.

Junk Food: Junk food has been considered a major source of obesity and associated health problems. This not only increased daily calories, but sugar, saturated fat and sodium intakes as well ²⁸ More frequent use of fast food like burger and French fries was associated with higher risk of overweight and obesity ²⁹. The association between fast food consumption and BMI could be due

to other specific dietary factors like higher fat intake, greater consumption of sugary drinks, fewer fruits and non-starchy vegetables. There is no association between higher fast food consumption and BMI in adolescents while the relation exists for children ³⁰.

Socio-economic status: Family: Low family income and socioeconomic status were significantly associated with childhood depression through stressful life events, family environment and neighborhood characteristics³¹. Socio economic status shows a stronger bond with obesity and lack of recreational physical activity in women than in any other subgroup^{32, 33.} The relationship between SES and obesity differs in developed and developing societies³⁴.

Occupation: Individual countries suggest that socioeconomic status and weight are positively associated in lower income countries and negatively associated in higher income countries ³⁵. The global epidemic of obesity continues to worsen and the ready availability of cheap energy-dense foods and increasing sedentary lifestyle are considered likely causes. There have also been changes in the types of occupation in which workers are employedfrom 'high activity' to 'low activity' occupations and the work environment that contemporary workers experience within a given occupation may now involve more sedentary times than previously³⁶.

Obesity and its Indicators:

BMI: The BMI was invented by Belgian polymath Adolphe Quetelet in the 1800s, and consequently is sometimes known as the Quetelet index. Body Mass Index (BMI) is a mathematical expression used as an indicator to monitor under nutrition and overweight related to health outcome³⁷ (WHO, 1995) in which weight and height are measured and calculated. According to CDC, it is expressed as weight in kg divided by square of height in meters (kg/m²). The simplicity, noninvasiveness and inexpensive nature have popularized the technique of BMI calculation. However, the method in not beyond question since BMI indicates body fatness rather than the excess body fat 38 or location of fat deposition ³⁹. The universal standard for BMI ⁴⁰ varies to that of Asians. BMI is utilized as an indicator for several epidemiological studies and its impact on parameters like age 41, location 42, disease 43 have been widely studied.

Waist Circumference: It is a measurement taken around the abdomen at the level of the umbilicus i.e. belly button. The waist measurement follows the gender specific standard exceeding which it increases the risk for weight related health problems. A protruding belly or high waist circumference is the accumulation of fat in visceral and posterior subcutaneous adipose tissue compartments 44. It is also associated with diabetes 45. Apart from food habit, stress hormone cortisol also promotes visceral fat deposition⁴⁶. Thresholds for waist circumference have been recommended for various populations and its impact on sex, age, ethnicity and disease is stated by the World Health Organization as their recent research findings⁴⁷. Though Waist circumference has been used as a standalone indicator like BMI in determining obesity, yet waist circumference/height ratio is considered as more applicable⁴⁸.

Skin Fold: The measurement of skin fold is an old and common method for assessing body fat percentage ⁴⁹ besides BMI ⁵⁰. The sum of skinfold thickness is related to total body density⁵¹. Apart from efficiency of the measurement method i.e. accuracy of the calipers, age and gender of the individual also affect on this measurement a subsequent interpretation⁵². Various sites of measurements are used in performing skin fold based experiment as shown in Fig 2. Multiple site based measurement can be relied over a single site measurement of skin fold⁵¹.

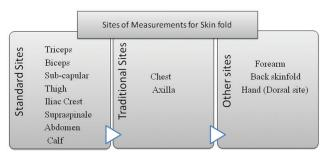


Fig. 2: Various sites of skin fold measurement as an indicator of BMI

Blood Pressure: The relationship between obesity and hypertension is well established fact. Blood pressure is an easy and accurate measure of hypertension which is a complex phenomenon, coordinated by several systems of the body. In the cardiovascular system reninangiotensin system (RAS) plays a major role which is associated with controlling energy balance and metabolic rate thereby influencing obesity ^{53,54}. Activation of the sympathetic nervous system has been considered to have an important function in the pathogenesis of

obesity-related hypertension ⁵⁵. However, age affects the blood pressure to a great extent while height affects considerably less. Therefore, high blood pressure of hypertension emerges as a major risk factor related to obesity and other diseases ⁵⁶.

Blood Glucose Level: Fasting blood glucose has been related to Fat mass (FM) and percent body fat (PBF) and thus used a biochemical or metabolic indicator to obesity ⁵⁷. High blood glucose level is a significant concern for Type 2 diabetes which is associated with BMI. The association is strong for high BMI on having increased risk of type 2 diabetes ⁵⁸.

Role of Age and Gender: Obesity is an emerging and serious health crisis and threat for public health. The curse of obesity is dependent of age, as one of the factors. However slower metabolism or basal metabolic rate (BMR) is the principle behind the process despite of several other factors being cumulatively involved. Several studies reveal the dynamic relationship of age and sex on obesity ^{59,60}.

Obesity and Mental State: Weight gain is shown to induced by antipsychotic drugs (AP) under chronic administration⁶¹.

Depressive symptoms in both genders are prominent in obese patients⁶². The relationship between mood and mental disorder is also governed by social or cultural factors⁶³. Building self esteem along with treatment of obesity should be a route of treatment for such cases⁶⁴.

Disease Associated: There are several reports of occurrence of diseases that are linked to obesity. However not all of them are directly related, yet correlation between disease and obesity is strong. In many of the cases, obesity acts as an indicator or influences the occurrence of certain diseases as a risk factor. The following Figure 3 shows a few of the diseases that are connected with obesity.

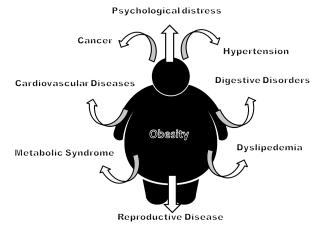


Fig. 3: Diseases associated with obesity⁶⁵

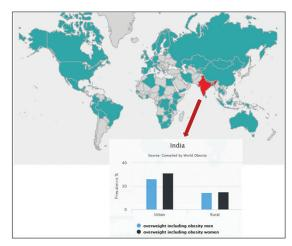


Fig. 4: The status of obesity and position of India (source: World obesity)⁶⁶

Public health concern: India is one of the countries burdened with the issue of obesity. The prevalence of obesity has doubled in adults and children and tripled in adolescents over the past 2 decades⁶⁷ Fig 4 shows the burden of obesity across the rural and urban population of India (source: World obesity). A population based strategy based on demographics and the prevailing scenario of that particular region can be of importance to minimize or eradicate the further spread of obesity. Identification and understanding of determinant factors is important in designing public health strategies to combat obesity 68. Obesity policy action framework has been illustrated by 69Sacks et al. while, 70 Khan et al has put forward a recommended community strategies and measurements to prevent obesity in the United States. Mexico has also initiated a public health strategy against overweight and obesity as National Agreement for Nutritional Health 71.

Conclusions

There is a popular proverb in English, 'Health is Wealth'. However, the present fast-paced lifestyle has left almost no time for individual to care for personal health. The diet has altered significantly and homemade cooked foods have replaced junk and ready to eat fast food in meeting the demand for daily life. This alteration of lifestyle and diet has significant effect on individual health. The problem has exceeded from a problem of an individual to a common problem posing global threat on public health. Therefore, adequate knowledge regarding life style and diet can render serious preventive measure before the issue becomes a severe curse.

Financial Support: None

Conflict of Interest: The authors declare that there is no

conflict of interest

Ethical Clearance: Not needed

REFERENCES

- Shekhar R, Aslami AN, Jha RR, Kumar N. Lifestyle and body mass index among students of a nursing college in Bihar. Biomed Res 2016 May 10; 1:S362-S365.
- Gutiérrez-Pliego LE, Camarillo-Romero EDS, Montenegro-Morales LP, Garduño-García JDJ. Dietary patterns associated with body mass index (BMI) and lifestyle in Mexican adolescents. BMC Pub Health 2016 Aug 22; 16:850.
- 3. Chhaya S, Jadav P. Dietary and lifestyle pattern in relation to overweight and obesity among the medical and nursing students. IJRRMS. 2012 Sep; 2(3).
- 4. Hull HR, Radley D, Dinger MK, Fields DA. The effect of the Thanksgiving holiday on weight. Nutr J. 2006 Nov 21; 5:29.
- 5. Cezar A. The Effects of Television Food Advertising on Childhood Obesity. Nevada Journal of Public Health 2008; 5(1):11-14.
- Tada Y, Kawano Y, Maeda I, Yoshizaki T, Sunami A, Yokoyama Y, et al. Association of Body Mass Index with Lifestyle and Rotating Shift Work in Japanese Female Nurses. Obes (Silver Spring). 2014 Dec; 22(12):2489–2493.
- 7. Pradinuk M, Chanoine JP, Goldman RD. Obesity and physical activity in children, Canadian Family Physician Le Médecin de famille canadien. 2011 Jul; 57(7): 779-782.
- 8. Spear BA, Barlow SE, Ervin C, Ludwig DS, Saelens BE, Schetzina KE. Recommendations for treatment of child and adolescent overweight and obesity. Pediatrics. 2007 Dec; 120(4): 254-88.
- 9. Wiklund P. The role of physical activity and exercise in obesity and weight management: Time for critical appraisal. J of Sport and Health Sci. 2016 Jun; 5(2): 151-154.
- Church TS, Thomas DM, Tudor LC, Katzmarzyk
 PT, Earnest CP, Rodarte RQ. Trends over 5

- decades in U.S. occupation-related physical activity and their associations with obesity. PLOS One. 2011 May 25; 6(5);e19657.
- 11. Hill JO, Wyatt HR, Peters JC. Energy balance and obesity. Circulation 2012 Jul 3; 126(1):126-132.
- 12. Harris KC, Kuramoto LK, Schulzer M, Retallack JE. Effect of school-based physical activity interventions on body mass index in children: a meta-analysis. CMAJ 2009 Mar 31;180(7):719-26.
- 13. Strong WB, Malina RM, Blimkie CJ, Daniels SR, Dishman RK, Gutin B et al. Evidence based physical activity for school-age youth. J Pediatr. 2005 Jun; 146(6):732-37.
- 14. Hankinson AL, Daviglus ML, Bouchard C, Carnethon M, Lewis CE, Schreiner PJ, et al. Maintaining a high physical activity level over 20 years and weight gain. JAMA 2010 Dec 15; 304(23):2603-10.
- 15. Blundell JE, Stubbs RJ, Hughes DA, Whybrow S, King NA. Cross talk between physical activity and appetite control: does physical activity stimulate appetite? Proc Nutr Soc 2003 Aug; 62(3):651-61.
- 16. Malik VS, Schulze MB, Hu FB. Intake of sugarsweetened beverages and weight gain: a systematic review. Am J Clin Nutr. 2006 Aug; 84(2):274-88.
- 17. Johnson RK, Frary C. Choose beverages and foods to moderate your intake of sugars: the 2000 Dietary Guidelines for Americans—what's all the fuss about? J Nutr 2001 Oct 01; 131(10):2766–71.
- 18. Hellerstedet WL, Jeffery RW, Murray DM. The association between alcohol consumption and adiposity in the general population. Am J Epidemiol 1990 Oct; 132(4):594-611.
- 19. Liu S, Serdula MK, Williamson DF, Mokdad AH, Byers T. A prospective study of alcohol consumption and change in body weight among US adults. Am J Clin Nutr. 1994 Nov 15; 140(10):912-20.
- 20. Beccuti G, Pannain S. Sleep and obesity. Curr Opin Clin Nutr Metab Care 2011 Jul; 14(4): 402-12.
- Morselli L, Leproult R, Balbo M, Spiegel K. Role of sleep duration in the regulation of glucose metabolism and appetite. Best Pract Res Clin Endocrinol Metab. 2010 Oct; 24(5):687-702.

- 22. Knutson KL. Sleep duration and cardiometabolic risk: a review of the epidemiologic evidence. Best Pract Res Clin Endocrinol Metab. 2010 Oct; 24(5): 731-43.
- 23. Grandner MA, Schopfer EA, Megan SL, Jackson N, Malhotra A. The Relationship between Sleep Duration and Body Mass Index Depends on Age. Obes (Silver Spring) 2015 Dec; 23(12): 2491-98.
- 24. Tan X, Chapman CD, Cedernaes J, Benedict C. Association between long sleep duration and increased risk of obesity and type 2 diabetes: A review of possible mechanisms. Sleep Med Rev 2017 Nov 20; S1087-0792:(17)30091-6.
- 25. Tonstad S, Butler T, Yan R, Fraser GE. Type of Vegetarian Diet, Body Weight, and Prevalence of Type 2 Diabetes. Diabetes Care. 2009 May; 32(5):791-96.
- 26. Fung TT, Schulze M, Manson JE, Willett WC, Hu FB. Dietary patterns, meat intake, and the risk of type 2 diabetes in women. Arch Intern Med. 2004 Nov 08; 164(20):2235-40.
- 27. Michalak J, Zhang XC, Jacobi F. Vegetarian diet and mental disorders: results from a representative community survey. Int J Behav Nutr Phys Act. 2012; 9: 67. Available from: doi:10.1186/1479-5868-9-67.
- 28. Bhat VN. Fast Food Consumption and Body Mass Index. J of Soc Sci. 2016 Jul; 12 (3): 129-35.
- 29. Larson N, Neumark-Sztainer D, Laska MN, Story M. Young adults and eating away from home: associations with dietary intake patterns and weight status differ by choice of restaurant. J Am Diet Assoc. 2011 Nov 01;111(11):1696-703.
- 30. Braithwaite I, Stewart AW, Hancox RJ, Beasley R, Murphy R, Mitchell EA. Fast-food consumption and body mass index in children and adolescents: an international cross-sectional study. BMJ Open 2014; 4(12): e005813. Available from: doi:10.1136/bmjopen-2014-005813.
- 31. Lin FG, Hsieh Yh, Tung HJ. Interactive effects of family socioeconomic status and body mass index on depression in school-aged children. Asia Pac J Clin Nutr. 2012; 21 (1):64-72.
- 32. Albright CL, Pruitt L, Castro C, Gonzalez A, Woo S, King AC. Modifying physical activity

- in a multiethnic sample of low-income women: one-year results from the IMPACT (Increasing Motivation for Physical Forum on Public Policy 17 ACTivity) project. Ann of Behav Med. 2005 Dec 01; 30(3): 191-200.
- 33. Ball K, Salmon J, Giles-Corti B, Crawford D. How can socio-economic differences in physical activity among women be explained? A qualitative study. Women & Health 2006; 43(1): 93-113.
- 34. Sobal J, Stunkard A. Socioeconomic status and obesity: a review of the literature. Psychological Bulletin.1989; 105(2): 260-75.
- 35. Pampel FC, Denney JT, Krueger PM. Obesity, SES, and Economic Development: A Test of The Reversal Hypothesis. Soc Sci Med 2012 Apr 01; 74(7): 1073–81.
- 36. Allman-Farinelli MA, Chey T, Merom D, Bauman AE. Occupational risk of overweight and obesity: an analysis of the Australian Health Survey. Journal of Occupational Medicine and Toxicology 2010; 5:14. Available from: doi: 10.1186/1745-6673-5-14.
- WHO Physical status: the use and interpretation of anthropometry. World Health Organization, Geneva. 1995. Technical Report Series No. 854.
- 38. Rona RJ, Sundin J, Wood P, Fear NT. Agreement between body mass index, waist circumference and skin-fold thickness in the United Kingdom Army. Ann of Hum Biol. 2011 Jun; 38(3): 257–64.
- 39. Cornelissen PL, Toveé MJ, Bateson M. Patterns of subcutaneous fat deposition and the relationship between body mass index and waist-to-hip ratio: implications for models of physical attractiveness. J Theor Biol. 2009 Feb 7; 256(3): 343-50.
- 40. Tiffany Ng, McMahan S, Mouttapa M, Tanjasiri SP, Beam W. Comparison of body Mass Index (BMI) categories based on Asian and universal Standards and language Spoken at home among Asian American university Students. Am J of Health Edu. 2009 Feb; 40(1): 37-44.
- 41.Alam T, Jiwane R, Choudhary AK, Kishanrao S. Relationship between Body Mass Index (BMI) and the Age at Menarche among Young Girls. IOSR J of Dental and Med Sci. 2015 Jul; 14(7): 79-83.

- 42. Kovacs E, Siani A, Konstabel A, Hadjigeorgiou C, Bourdeaudhuij I de, Eiben G, et.al. Adherence to the obesity-related lifestyle intervention targets in the IDEFICS study. Int J of Obes 2014 Sep; 38: S144–51.
- 43. Poorolajal J, Jenabi E, Masoumi SZ. Body Mass Index Effects on Risk of Ovarian Cancer: A Meta Analysis. Asia Pac J of Can Prev. 2014 Jan 01; 15(18): 7665-71.
- 44. Chan DC, Watts GF, Barrett PHR, Burke V. Waist circumference, waist-to-hip ratio and body mass index as predictors of adipose tissue compartments in men. QJM: An Int J of Med. 2003 Jun 01; 96(6): 441-447.
- 45. Anuradha R, Hemachandran S, Dutta R. The Waist Circumference Measurement: A Simple Method for Assessing the Abdominal Obesity. J of Clin & Diag Res. 2012 Nov; 6(9): 1510-13.
- 46. Moyer EA, Rodin J, Grilo MC, Cummings N, Larson ML, Scrive RM. Stress-Induced Cortisol Response and Fat Distribution in Women. Obes Res. 1994 May; 2: 255-261.
- 47. WHO Report. Waist Circumference and Waist-Hip Ratio. Geneva, 2008 Dec 8-11; 1-34.
- 48. Ashwell M, Gunn P, Gibson S. Waist-to-height ratio is a better screening tool than waist circumference and BMI for adult cardiometabolic risk factors: systematic review and meta-analysis. Obes Rev. 2011 Nov 23; 13(3): 275-86.
- 49. Deurenberg P, Pieters JJ, Hautvast JG. The assessment of the body fat percentage by skinfold thickness measurements in childhood and young adolescence. Br J Nutr 1990 Mar 01; 63(2): 293-303.
- 50. Aly ER. The difference in obesity rating between BMI and skin fold testing. Euro Sci J.2014 Sep; 3:83-92.
- 51. Weststrate JA, Deurenberg P. Body composition in children: proposal for a method for calculating body fat percentage from total body density or skinfold-thickness measurement. Am J Clin Nutr. 1989 Nov 01; 50 (5): 1104-15.
- 52. Cyrino ES, Okano AH, Glaner MF, Romanzini M, Gobbo LA, Makoski A et al. Impact of the use of

- different skinfold calipers for the analysis of the body composition. Rev Bras Med Esporte. 2003 May 3; 9(3): 150-53.
- 53. Engeli S, Bo "hnke J, Gorzelniak K, Janke, J, Schling P, Bader M, et al. Weight loss and the reninangiotensin-aldosterone system. Hypertension. 2005 Feb 25; 45(3): 356–62.
- 54. Littlejohn NK, Keen HL, Weidemann BJ, Claffin KE, Tobin KV, Markan KR et al. Suppression of Resting Metabolism by the Angiotensin AT₂. Recep Cell Rep. 2016 Jul 28; 16(6): 1548–60.
- 55. Kotsis V, Stabouli S, Papakatsika S, Rizos Z, Parati G. Mechanisms of obesity-induced hypertension. Hypertens Res. 2010 May 05; 33(5): 386-93.
- 56. Nelson GA, Anderson LB. The association between high blood pressure, physical fitness and body mass index on adolescents. Prev Med, 2003 Feb 01; 36(2): 229-34.
- 57. Mehdad S, Hamrani A, Kari KE, Hamdouchi AE, Baraka A, Mzibri ME, et al. Body Mass Index, Waist Circumference, Body Fat, Fasting Blood Glucose in a Sample of Moroccan Adolescents Aged 11–17 Years. J of Nutri and Met. 2012; 1-7.
- 58. Ganz ML, Wintfeld N, Li Q, Alas V, Langer J, Hammer M. The association of body mass index with the risk of type 2 diabetes: a case—control study nested in an electronic health records system in the United States. Diabetol Metab Syndr. 2014 Apr 3; 6(1):50.
- 59. Wang Y, Beydoun MA. The Obesity Epidemic in the United States—Gender, Age, Socioeconomic, Racial/Ethnic, and Geographic Characteristics: A Systematic Review and Meta-Regression Analysis. Epidemiol Rev. 2007 May 17; 29:6-28.
- 60. Paeratakul S, Lovejoy JC, Ryan DH, Bray GA. The relation of gender, race and socioeconomic status to obesity and obesity comorbidities in a sample of US adults. Int J Obes Relat Metab Disord. 2002 Sep; 26(9):1205-10.
- 61. Khazaal Y, Frésard E, Borgeat F, Zullino D. Binge eating symptomatology in overweight and obese patients with schizophrenia: a case control study. Annals of Gen Psyc. 2006 Oct 31; 2:29.
- 62. Maia de Farias PA, Mendes Medeiros CA, Gurgel ML, Chaves-Junior CM, Carvalhedo de Bruin

- PF, Sales de Bruin VM. Profile of depressive symptoms in sleep apnea- gender differences and the role of obesity. 2016 Oct 02; 9(226):1755-82.
- 63. Simon GE, Korff MV, Saunders K, Miglioretti DL, Crane PK, Belle GV, Kessler RC. Association between Obesity and Psychiatric Disorders in the Us Adult Population. Arch Gen Psychiatry. 2006 Jul; 63(7): 824–30.
- 64. Devlin MJ, Yanovski SZ, Wilson GT. Obesity: What Mental Health Professionals Need to Know. Am J Psychiatry 2000 Jun; 157(6):854–66.
- 65. Segula D. Complications of obesity in adults: A short review of the literature. Malawi Med J 2014 Mar; 26(1): 20–24.
- 66. World obesity https://www.worldobesity.org/
- 67. Basset MT, Perl S. Obesity: The Public Health Challenge of Our Time. Am J Public Health 2004 Sep; 94(9): 1477.

- 68. Aranceta J, Moreno B, Moya M, Anadon A. Prevention of overweight and obesity from a public health perspective. Nutr Rev. 2009 May; 67(1): S83-S88.
- 69. Sacks G, Swinburn B, Lawrence M. Obesity Policy Action framework and analysis grids for a comprehensive policy approach to reducing obesity Obes Rev. 2009 Jan; 10(1):76-86.
- Khan LK, Sobush K, Keener D, Goodman K, Lowry A, Kakietek J, Zaro S. Recommended community strategies and measurements to prevent obesity in the United States. MMWR Recomm Rep. 2009 Jul; 58(RR-7):1-26.
- 71. Latnovic L, Rodriguez Cabrela L. Public health strategy against overweight and obesity in Mexico's National Agreement for Nutritional Health. Int J Obes Suppl. 2013 Jun; 3: S12-S14.